

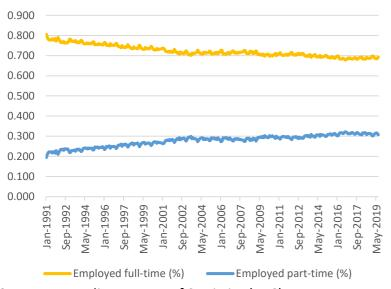
DEPARTMENT OF INFRASTRUCTURE ENGINEERING UNIVERSITY OF MELBOURNE



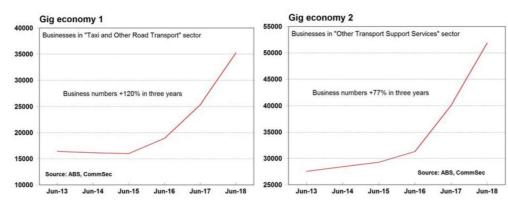
Transport and the Gig-economy: Understanding How Changes in Employment Arrangements Impact Travel Demand

Motivation

- Information and Communication Technologies (ICT) allow for flexible work arrangements and locations, as well as the temporal fragmentation of work activities.
- Evidence
 - Increase in the proportion of part-time jobs (Fig. 1).
 - Growth of gig-economy (Fig. 2)
- This transitional trend has great potential to change observed spatio-temporal travel patterns and, consequently, peak-travel.



Source: Australian Bureau of Statistics (ABS)
Fig. 1 Proportion of employment arrangement
(Australia)



Source: Here's a provocative look at the impact of Uber and the gig economy on Australia's job market, David Scutt, Business Insider Australia, February 26, 2019.

https://www.businessinsider.com.au/gig-economy-impact-on-australia-2019-2

Fig. 2 Growth of gig-economy

Objectives

- Explore the evolution of employment and travel in the past two decades based on aggregate statistics and time-series analysis
- Model individual-level activity-travel patterns associated with different work arrangements to identify potential transportation effects of future changes in work

Preliminary Results

Trend of flexibilities	part-time or full-time jobs		Had an flexible agreement		Usually work on other days set		Work on weekend only		Work less 5 days		Independent contractors or not		Had authority over own or Not		
	Part	Full	Yes	No	Yes	No	Yes	No	Yes	No	Yes	No	Yes	No	
Employed persons	Ť	ŧ									Δ	Δ			
Employees	Ť	ŧ	Ť	ŧ	Ť	ţ	Ť	¥	Ť	ţ					
Without paid leave	Δ	Δ	Ť	ŧ	+	t	Ť	ţ	Δ	Δ	1	Trend	Trend of increasing		
With paid leave	Ť	ŧ	Ť	ŧ	Ť	ţ	t	ţ	Ť	ţ	1	Trend	Trend of decreasing		
Self-employed	Ť	ŧ	Ť	ŧ	Ť	ţ	Ť	ŧ	Δ	Δ		∆ Trend	Trend of uncertainty		
Employers	Δ	Δ	Ť	ŧ	Δ	Δ	Ť	¥	Δ	Δ					
Non-independent contractors	Ť	ŧ													
Independent contractors	Ť	ŧ											Ť	+	

Fig. 3 Summary of transitional trend of employment arrangement in Australia

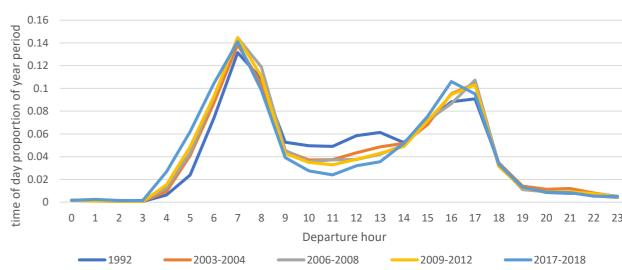


Fig. 4 Time of day proportion changes of region of Queensland (Greater Brisbane, Gold coast, and Sunshine coast)

More Information

Yu-Tong Cheng

PhD Candidate

yutcheng@student.unimelb.edu.au

D419, Department of Infrastructure Engineering

Supervisors: Dr Patricia Sauri Lavieri

